

FEATURES

| Size Design Φ8.0*6.0mm

High Current Handling Capability 5,000A @ 8/20 μs

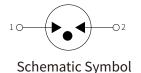
Low Capacitance and Insertion Loss

| Quick Response and Long Service Life

| Moisture sensitivity level:Level 1







APPLICATION INFORMATION

| Communication equipment.

Repeaters, Modems

| Telephone Interface,Line cards.

Data communication equipment.

AGENCY APPROVALS

lcon	Solderability	
RoHS	Compliance with 2011/65/EU	
HF	Compliance with IEC61249-2-21:2003	
₽	Mean lead free	

PRODUCT CHARACTERISTICS

Lead Material	Body Material	Terminal Finish
Copper or Fe-Ni alloy	Ceramics	100% Matte-Tin Plated



ELECTRICAL PARAMETER

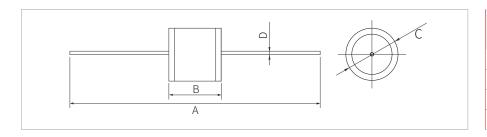
Parameter	Symbol	Rating	Unit
DC Blocking Voltage 1)	100V/s	100V/s 960-1440	
Impulse Spark-over Voltage	At 1kV/μs	for 99 % of measured values ≤2400	V
impuise spain-over voltage	At 1kV/μs	Typical values of distribution ≤2350	V
Impulse Discharge Current 2)	8/20µs	5	KA
Insulation Resistance	DC=500V	≥1	GΩ
Capacitance at 1MHz	V _{DC} =0.5V	≤ 1	pF
Operating and Storage Temperature		-40~125	°C

¹⁾ In ionized mode

ENVIRONMENTAL RELIABILITY CHARACTERISTICS

Testing items	Technical standards	
High Temperature Storage Test	Temperature: 85°C ; Time:2H	
Low Temperature Storage Test Temperature: -40°C; Time:2H		
Vibration	Frequency: 10-500Hz; Amplitude: 0.15mm; Time: 45min	
Resistance of soldering heat	Temperature: 260°C; Time of dip soldering: 10s,1time	

PRODUCT DIMENSIONS



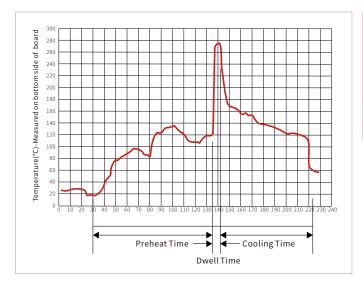
Ref.	Outline Dimensions	
Kei.	Millimeters	
А	62±2	
В	6±0.2	
С	Ф8.0±0.2	
D	Ф0.8	

²⁾ Terms and waveforms in accordance with ITU-T Rec. K. 12; IIEC 61643-311



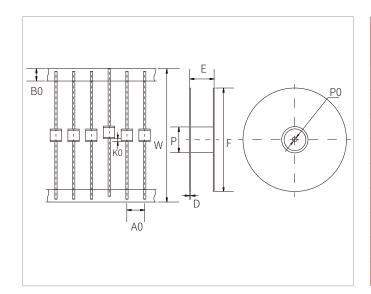


WAVE SOLDERING



Wave Parameter		Lead-free assembly
	Temperature Min	100°C
Pre Heat	Temperature Max	150°C
	Time(min to max)	60 – 180 secs
Solder pot Temperature		280°C Max
Solder Dwell Time		2-5 seconds

TAPE AND REEL SPECIFICATION



Ref.	Dimensions		
Kei.	Millimeters	Inches	
W	65±2	2.559±0.079	
A0	10±0.5 0.394±0.020		
В0	6±1	0.236±0.012	
K0	1.2 Max.	0.47 Max.	
D	2.5±0.5	0.098±0.020	
F	340±2	13.39±0.079	
Е	73±2	2.874±0.079	
Р	82±2 3.228±0.079		
P0	Ф16±1 Ф0.63±0.03		

ORDERING INFORMATION

Part Number	Size	Marking	Qty/pcs	
			Reel	Carton
SG2R08B1200	Ф8.0*6.0mm	⅓ SG1200 <u>08</u>	1000	4000



Headquarters

No.3387 Shendu Road Pujiang I&E Park Minhang Shanghai China 201000

Hotline

400-021-5756

Web

Https://www.semiware.com

Sales Center

Tel: 86-21-3463-7458 Email: sales18@semiware.com

Customer Service

Tel: 86-21-5484-1001

Email: sales17@semiware.com

Technical Support

Tel: 86-21-3463-7654

Email: fae01@semiware.com

Complaint & Suggestions

Tel: 86-21-3463-7172

Ext: 8868

Email: cs03@semiware.com

By QR Code





Website

Wechat

To find your local partner within Semiware's global website: www.semiware.com © 2022 Semiware Semiconductor Inc.

The content of this document has been carefully checked and understood. However, neither Semiware nor its subsidiaries assume any liability whatsoever for any errors or inaccuracies of this document and the consequences thereof. Published specifications are subject to change without notice. Product suitability for any area of application must ultimately be determined by the customer. In all cases, products must never be operated outside their published specifications. Semiware does not guarantee the availability of all published products. This disclaimer shall be governed by substantive Chinese law and resulting disputes shall be settled by the courts at the place of business of Semiware. Latest publications and a complete disclaimer can be downloaded from the Semiware website. All trademarks recognized.