

| Moisture sensitivity level: Level 1

FEATURES

| Surface Mounting Design 3.2*2.5*2.5mm | High Current Handling Capability 1000A @ 8/20 µs | Low Capacitance and Insertion Loss | Quick Response and Long Service Life





APPLICATION INFORMATION

Communication equipment.
Repeaters, Modems
Telephone Interface,Line cards.
Data communication equipment.

AGENCY APPROVALS

lcon	Solderability		
RoHS	Compliance with 2011/65/EU		
HF	Compliance with IEC61249-2-21:2003		
%	Mean lead free		

PRODUCT CHARACTERISTICS

Lead Material	Body Material	Terminal Finish
Copper or Fe-Ni alloy	Ceramics	100% Matte-Tin Plated



ELECTRICAL PARAMETER

Parameter	Condition	Rating	Unit
DC Blocking Voltage 1)2)	100V/s 420-780		V
Impulse Spark-over Voltage	At 1kV/μs	for 99 % of measured values ≤1200	V
impuise spark over voltage	At 1kV/μs	Typical values of distribution ≤1150	V
Impulse Discharge Current 3)	8/20µs	20µs 1000	
Insulation Resistance	DC=100V	≥ 1	GΩ
Capacitance at 1MHz	MHz $V_{DC}=0.5V$ ≤ 0.5		рF
Operating And Storage Temperature		-40-125	°C

¹⁾ At delivery AQL 0.65 level II ISO 2859

ENVIRONMENTAL RELIABILITY CHARACTERISTICS

Testing items	Technical standards	
High Temperature Storage Test	Temperature: 85°C ; Time:2H	
Low Temperature Storage Test	Temperature: -40°C ; Time:2H	
Vibration	Frequency: 10-500Hz ; Amplitude: 0.15mm ; Time:45min	
Resistance of soldering heat Temperature:260°C;Time of dip soldering :10s,1time		

NOTE: Up-screen program can be specified by customer's request via contacting Semiware service

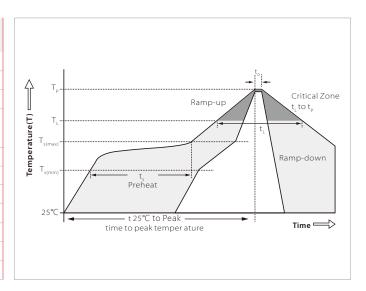
²⁾ In ionized mode

³⁾ Terms and waveforms in accordance with ITU-T Rec. K. 12; IEC 61643-21

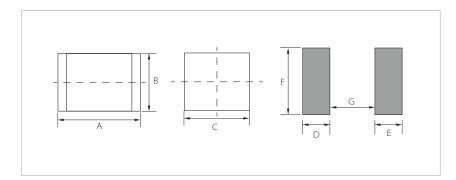


REFLOW PROFILE

Reflow Condition		Lead-free assembly	
	Temperature Min	150°C	
Pre Heat	Temperature Max	200°C	
	Time(min to max)	60~180 secs	
Average ra	amp up rate (Liquidus) $Temp(T_L)$ to peak	3°C/second max	
	$T_s(max)$ to T_L - Ramp-up Rate	5 C/Second max	
Reflow	Temperature (T _L) (Liquidus)	217°C	
Kellow	Time (min to max) (t_s)	60 – 150 seconds	
PeakTem	perature (Tp)	260+0/-5°C	
Time with	in 5°C of actual peak Temperature (tp)	10- 30 seconds	
Ramp-down Rate		6°C/second max	
Time 25°C to peak Temperature (T₂)		8 minutes max.	
Do not exceed		260°C	



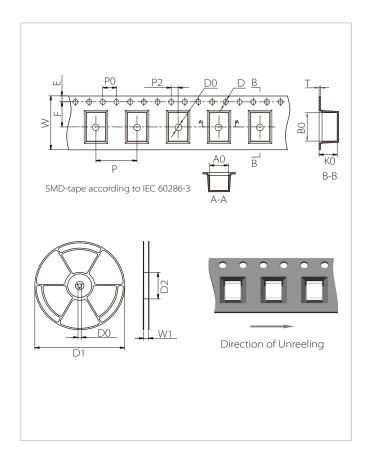
PRODUCT DIMENSIONS AND RECOMMENDED SOLDERING PAD



Ref.	mm	
А	3.2±0.2mm	
В	2.5±0.2mm	
С	2.5±0.2mm	
D	1.2mm	
Е	1.2mm	
F	3mm	
G	1.5mm	



TAPE AND REEL SPECIFICATION



Ref.	Dimensions		
Kei.	Millimeters	Inches	
W	12±0.3	0.472±0.012	
A0	2.8±0.1	0.110±0.004	
ВО	3.5±0.1	0.138±0.004	
K0	2.8±0.1	0.110±0.004	
Р	8.0±0.1	0.315±0.004	
F	5.5±0.1	0.217±0.004	
Е	1.75±0.1	0.069±0.004	
D	1.5+0.1/-0.0	0.059+0.004/-0.0	
P0	4±0.1	0.157±0.004	
P2	2±0.1	0.079±0.004	
Т	0.35±0.05	0.014±0.002	
D0	13.3±0.15	0.524±0.006	
D1	330±2	12.992±0.079	
D2	100+1/-2	3.937+0.039/-0.079	
W1	12.5±0.4	0.492±0.016	

ORDERING INFORMATION

Part Number	Size	QTY/Reel	Reel Size
SG3225B600	3.2*2.5*2.5mm	2500PCS	13"



Headquarters

No.3387 Shendu Road Pujiang I&E Park Minhang Shanghai China 201000

Hotline

400-021-5756

Web

Https://www.semiware.com

Sales Center

Tel: 86-21-3463-7458 Email: sales18@semiware.com

Customer Service

Tel: 86-21-5484-1001 Email: sales17@semiware.com

Technical Support

Tel: 86-21-3463-7654 Email: fae01@semiware.com

Complaint & Suggestions

Tel: 86-21-3463-7172 Ext: 8868 Email: cs03@semiware.com

By QR Code





Wehsite

Wechat

To find your local partner within Semiware's global network: www.semiware.com

2022 Semiware Semiconductor Inc.

The content of this document has been carefully checked and understood. However, neither Semiware nor its subsidiaries assume any liability whatsoever for any errors or inaccuracies of this document and theconsequences thereof. Published specifications are subject to change without notice. Product suitability for any area of application must ultimately be determined by the customer. In all cases, products must never be operated outside their published specifications. Semiware does not guarantee the availability of all published products. This disclaimer shall be governed by substantive Chinese law and resulting disputes shall be settled by the courts at the place of business of Semiware. Latest publications and a complete disclaimer can be downloaded from the Semiware website. All trademarks recognized.