

FEATURES

Surface Mounting Design 5.	0*5.0*7.5mm
----------------------------	-------------

- High Current Handling Capability 5,000A @ 8/20 μs
- Low Capacitance and Insertion Loss
- Quick Response and Long Service Life
- Moisture sensitivity level:Level 1

APPLICATION INFORMATION

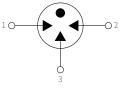
Communication equipment.

- Repeaters, Modems
- | Telephone Interface,Line cards.

Data communication equipment.



5.0*5.0*7.5mm



Schematic Symbol

AGENCY APPROVALS

lcon	Solderability			
RoHS	Compliance with 2011/65/EU			
HF	Compliance with IEC61249-2-21:2003			
PÞ	Mean lead free			
R.	UL Certificated E505857			

PRODUCT CHARACTERISTICS

Lead Material	Body Material	Terminal Finish	
Copper or Fe-Ni alloy	Ceramics	100% Matte-Tin Plated	



ELECTRICAL PARAMETER

Parameter	Symbol	Limit	Unit
DC Blocking Voltage 1)	100V/s	120-180	V
Impulse Spark-over Voltage	At 1kV/µs	for 99 % of measured values \leq 900	V
impulse spark-over voltage	At 1kV/µs	Typical values of distribution ≤850	V
Impulse Discharge Current 2)	8/20µs	5,000	A
Insulation Resistance	DC=100V	≥1	GΩ
Capacitance at 1MHz	$V_{\rm DC}$ =0.5V \leq 1.5		pF
Operating And Storage Temperature		-40-125	°C

1) In ionized mode

2) Terms and waveforms in accordance with ITU-T Rec. K. 12; IEC 61643-21

ENVIRONMENTAL RELIABILITY CHARACTERISTICS

Testing items	Technical standards	
High Temperature Storage Test	Temperature: 85°C ; Time:2H	
Low Temperature Storage Test	Temperature: -40°C; Time:2H	
Vibration	Frequency: 10-500Hz ; Amplitude:0.15mm ; Time:45min	
Resistance of soldering heat	Temperature: 260 \pm 5°C; Time of dip soldering: 10s, 1time	

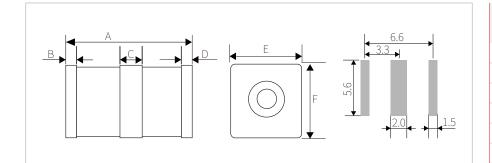
NOTE:Up-screen program can be specified by customer's request via contacting Semiware service



REFLOW PROFILE

	Reflow Condition	Lead-free assembly
	Temperature Min	150°C
Pre Heat	Temperature Max	200°C
	Time(min to max)	60 – 180 secs
Averagera	amp up rate (Liquidus)Temp (T_L) to peak T_s (max)to T_L - Ramp-up Rate	3°C/second max
Reflow	Temperature (T _L) (Liquidus)	217°C
Rellow	Time(min to max)(t _s)	60 – 150 seconds
Peak Tem	nperature (T _P)	260 °C
Time with	in 5°C of actual peak Temperature (tp)	10-30 seconds
Ramp-down Rate		6°C/second max
Time 25°C to peak Temperature (T _P)		8 minutes max.
Do not exe	ceed	260°C

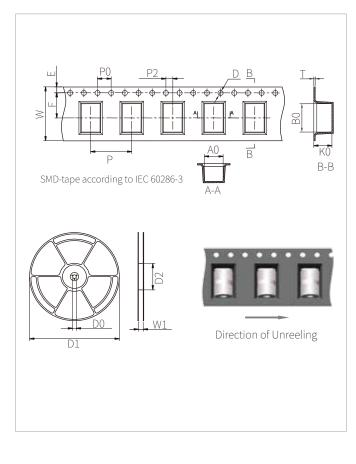
DIMENSIONS AND RECOMMENDED SOLDERING PAD



Ref.	Outline Dimensions	
Rei.	Millimeters	
A	7.5±0.3	
В	0.5±0.2	
С	1.6±0.2	
D	0.5±0.2	
E	5.0±0.2	
F	5.0±0.2	



TAPE AND REEL SPECIFICATION



Ref.	Dimensions		
Kei.	Millimeters	Inches	
W	16±0.3	0.630±0.012	
AO	5.4±0.1	0.213±0.004	
BO	8.4±0.1	0.331±0.004	
K0	5.3±0.1	0.209±0.004	
Р	12±0.1	0.472±0.004	
F	7.5±0.1	0.295±0.004	
E	1.75±0.1	0.069±0.004	
D	1.5+0.1/-0.0	0.059+0.004/-0.0	
P0	4±0.1	0.157±0.004	
P2	2±0.1	0.079±0.004	
Т	0.4±0.1	0.016±0.004	
D0	13.3±0.15	0.524±0.006	
D1	330±2	12.992±0.079	
D2	100+1/-2	3.937+0.039/-0.079	
W1	16.5±0.4	0.65±0.016	

ORDERING INFORMATION

Part Number	Size	Marking	QTY/Reel	Reel Size
SG3D05B150	5.0*5.0*7.5mm	SG3D05B150	1000PCS	13"



Headquarters

No.3387 Shendu Road Pujiang I&E Park Minhang Shanghai China 201000

Hotline

400-021-5756

Web

Https://www.semiware.com

Tel: 86-21-3463-7458 Email: sales18@semiware.com

Customer Service

Tel: 86-21-5484-1001 Email: sales17@semiware.com

Technical Support

Tel: 86-21-3463-7654 Email: fae01@semiware.com

Complaint & Suggestions

Tel: 86-21-3463-7172 Ext: 8868 Email: cs03@semiware.com

By QR Code





Website

Wechat

To find your local partner within Semiware's global network: www.semiware.com © 2022 Semiware Semiconductor Inc.

The content of this document has been carefully checked and understood. However, neither Semiware nor its subsidiaries assume any liability whatsoever for any errors or inaccuracies of this document and theconsequences thereof. Published specifications are subject to change without notice. Product suitability for any area of application must ultimately be determined by the customer. In all cases, products must never be operated outside their published specifications. Semiware does not guarantee the availability of all published products. This disclaimer shall be governed by substantive Chinese law and resulting disputes shall be settled by the courts at the place of business of Semiware. Latest publications and a complete disclaimer can be downloaded from the Semiware website. All trademarks recognized.